We're Not in FY16 Anymore...

Proctor Training for the Kids' Activity and Nutrition Questionnaire (KAN-Q)

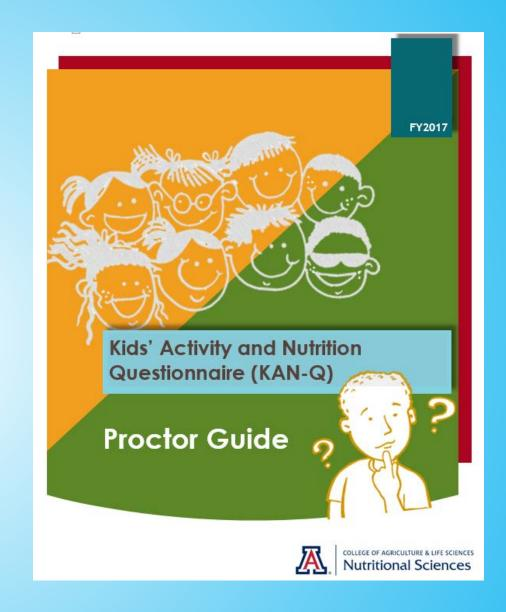


Getting Off on the Right Foot

Who are you?	Sign the Sign-in Sheet
Your yellow brick road	Pick up a Proctor Guide
Dorothys, Scarecrows, Tin Mans	s, & LionsAssemble a Team
Toward the Emerald City	Successfully Navigate a Scenario
Get your diploma	Pass the Proctor Quiz
Find your way home	Literally, this is the last session

Follow the Yellow Brick...

Proctor Guide



Contents



- About This Proctor Guide
- What Is the KAN-Q?
- Why Use the KAN-Q?
- When to Use the KAN-Q?
- Proctor Guidelines for Administering the KAN-Q
- Appendix A: Printable Instructions
- Appendix B: Printable Cover Sheet
- Appendix C: Printable HB2088 Flyer
- Appendix D: Sample KAN-Q



"Experience is the only thing that brings knowledge." –the Wizard

Team-Based Scenarios

For the Next 15 Minutes...

- 1. Assemble a Team
- 2. Choose your Dorothy
 - She or he reads your scenario aloud
- 3. Use your brains (and the Proctor Guide) to navigate the situation
- 4. Choose a Cowardly Lion
 - She or he reports fearlessly to the large group after you've overcome the problem



For the Next 15 Minutes...

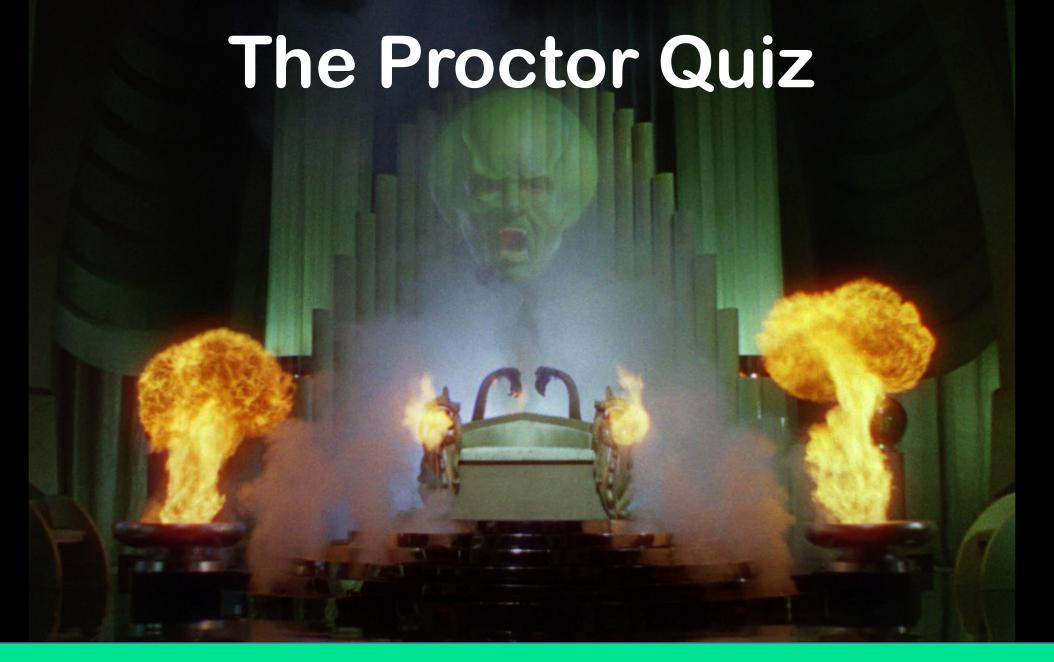


- 1. Large group reports
 - A brief synopsis of your scenario
 - How you addressed it

2. Large group feedback

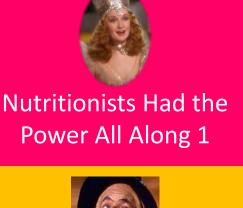
- Does the response follow Proctor guidelines?
- Is the response feasible?
- Would you have responded differently?





"Pay no attention to that (wo)man behind the curtain."













Use Courage to

Tackle this One 2



Q Home 2



Use Courage to





